ALTA Wireless IoT Sensors Kit Agriculture

Kit Data Sheet

"Things" are talking.

ALTA Remote Monitoring Systems enable "things" to speak. Wireless sensors, gateways and software give a voice to the IoT (Internet of Things) and allow business-es to leverage data, protect resources & save money. For example, "things" can speak up when conditions are met that indicate an asset is at risk. The Monnit ecosystem (50+ sensor types) detects changes in variables (such as a temperature, water presence, door position, electrical current and voltages) to employ an **autonomous wireless sensing** solution that protects your bottom line.

Kit Components

Sensors



Industrial, Replaceable Lithium Battery, Scientific-grade

Temperature Industrial, Replaceable Lithium, +/- 1% accuracy @25° C

Vibration - Accelerometer Industrial, Replaceable Lithium Battery

Gateway (choose from the following types)

P

3G Cellular (pictured in the kit above) AT&T (USA), Rogers (Canada), w/ Battery Backup



Ethernet

Communicate with sensors without requiring a PC





iMonnit Premiere Software (45 days free trial, basic version always free)

Accessories

Quick Start Guide, Mounting Hardware, Power supplies, Antennas

FAST System Setup



Build an IoT sensor network in 15 minutes or less! Monnit IoT & RF experts are standing by to help you quickly establish your monitoring system.

Email: info@monnit.com, Phone: 801-561-5555, Web: www.monnit.com



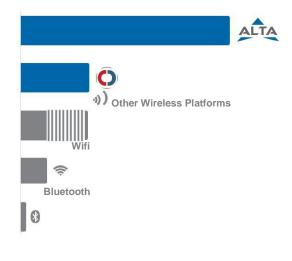
Monitoring. Things.

The only 1000' / 10-yr. IoT Sensors Platform in the World

1000'+ Wireless Range / 10-yr. Battery Life

Enterprise-grade Performance

- 1,000+ ft. Wireless Range (through 12+ walls or ceilings, non line-of-sight)*
- Frequency Hopping Spread Spectrum (FHSS) / Interference Immunity
- Improved power management for longer battery life.** (10+ years on AA batteries or Industrial)
- ◆ Encrypt-RF[™] Security (Diffie-Hellman Key Exchange + AES-128 CBC for sensor data messages).
- Onboard data memory up to 512 readings / sensor
 10 minute heartbeats = 3.5 days
 - 2 hour heartbeats = 42 days
- Over-the-air updates (future proof)
- Free iMonnit basic online monitoring and notification software (configure sensors, view data and set alerts via SMS text, email and/or voice calls)
- * Wireless range my vary according to environment.
- ** Battery life determined by sensor reporting & other variables



ALTA Wireless Humidity Sensor (Industrial)

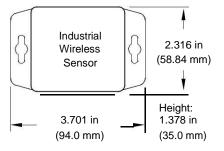


The ALTA Wireless Humidity (RH) Sensor allows you to accurately monitor the relative humidity of the air within a room or enclosure.

 Measures relative humidity, temperature and dew point with high accuracy.

Up to 10-Year Battery Life

◆◆ Powered by Replaceable 3.6V Lithium Battery



| Technical Specifications | | | |
|---|-------------------------------|--|------------------------------|
| | | 2.0 - 3.8 VDC (3.0 - 3.8 VDC Using Power Supply) * | |
| Supply Voltage Current Consumption | | 2.0 - 3.8 VDC (3.0 - 3.8 VDC (0.2 μA (Sleep Mode) | 2.5 mA (MCU Active) |
| | | 0.7 μA (RTC Sleep) | 5.5 mA (Radio RX Mode) |
| | | 570 μA (MCU Idle) | 22.6 mA (Radio TX Mode) |
| Operating Temperature Range (Board Circuitry and Battery) | | -40° to +85°C(-40° to +185°F)** | |
| Included Battery | Max Temperature Range | -40° to +85°C(-40° to +185°F) | |
| | Capacity | 1800 mAh | |
| Solar (Optional) | Solar Panel | 5VDC / 30mA (53mm x 30mm) | |
| | Charging Temperature Range | 0° to 45°C (32° to 113°F) | |
| | Max Temperature Range | -20° to 60°C (-4° to 140°F) | |
| | Included Rechargeable Battery | 600 mAh / >2000 Charge Cycle | es (80% of initial capacity) |
| Humidity Sensor | Accuracy | \pm 3% under normal conditions (10% - 90% RH) *** | |
| | RH Operating Range | 0 – 100% RH *** | |
| | RH Response Time | 8 sec (tau 63%) *** | |
| Wireless Range | | 1,000+ ft. (through 12+ walls or ceilings / non line-of-sight) | |
| Security | | Encrypt-RF™ (256-bit key exchange and AES-128 CTR) | |
| Integrated Memory | | Up to 512 sensor messages | |
| Weight | | 4.7 Ounces | |
| Enclosure Rating | | NEMA 1, 2, 4, 4x, 12 and 13 rated, sealed and weather-proof | |
| UL Rating | | UL Listed to UL508-4x specifications (File E194432) | |
| Certifications | | 900 MHz product FCC ID: ZTL- G2SC1 | |
| | | IC: 9794A-G2SC1 | |

* Hardware cannot withstand negative voltage. Please take care when connecting a power device.

** At temperatures above 100°C, it is possible for the board circuitry to lose programmed memory.

*** View charts contained in the verbose version of the product's datasheet at Monnit.com.

Principle of Operation



The ALTA Wireless Humidity (RH) Sen-sor allows you to accurately monitor the relative humidity of the air within a room or enclosure.

TY Measures relative humidity, temperature and dew point with high accuracy.

Options & Add-ons

Power Options

- **AA Battery**
 - ⇔ Line Power (optional, w/ AA backup)
- Coin Cell Battery
- Industrial
 - ◊◊ Solar (optional, w/ Lithium battery backup)

Durability Grades

 Industrial (Outdoors, weather & shock proof casing)

Click here for a more

detailed data sheet

 Commercial (Indoors, AA and Coin Cell)

Operating Frequencies

♦ 900 MHz

choical Spacifications

ALTA Wireless TEMPERATURE Sensors



| Technical | Specifications |
|-----------|----------------|
| | |

| Supply Voltage | | 2.0 - 3.8 VDC (3.0 - 3.8 VDC Using Power Supply) * | |
|--------------------------|---|--|--|
| Current Consumption | | 0.2 μA (Sleep Mode) 0.7 μA (RTC Sleep) 570 μA (MCU Idle) | 2.5 mA (MCU Active) 5.5 mA (Radio RX Mode) 22.6 mA (Radio TX Mode) |
| Temperature Sensor | Thermistor Temperature Range (Thermistor Only) | -40° to +125°C (-40° $$ to +257°F) Limited to Main Unit Circuitry, -7° to +60°C unless thermistor leads being used | |
| | Accuracy @ 25°C | +/- 1% (1° C or 1.8° F) | |
| | User Calibrated Accuracy | +/- 0.25° C (± 0.45° F) | |
| Wireless Range (900 MHz) | | 1,000'+ (through 12+ walls or ceiling | ıs / non line-of-sight) |
| Security | | Encrypt-RF™ (256-bit key exchange | e and AES-128 CTR) |
| Integrated Memory | | Up to 512 sensor messages | |
| Certifications | FC III Industry Canada | 900 MHz product: FCC ID: ZTL- IC: 9794A-G2 | SC1 |
| | | UL Listed (Industrial): UL508-4x spe | cifications (File E194432) |

| Power Options / Form Factors | AA Batteries | Coin Cell | Industrial 3.6V Lithium (1800 mAh capacity) |
|---|--|--|---|
| Time Constant @ 25°C | 15 sec max 30 seconds | | seconds |
| Operating Temperature Range ** (board circuitry + batteries) | 0° to 130°F (-18°-55°C) alkaline, -40° to 185°F (-40° - 85°C) lithium | 20° to +140°F, (-7° - 60°C) ** | -40° to +185°F (-40° - 85°C)** |
| Optimal Operating Temperature Range (batteries) ** | +10° to +50°C (+50° to +122°F) | | -40° to +85°C (-40° to +185°F) |
| Weight | 3.7 oz. | 0.7 oz. | 4.7 oz. |
| Enclosure | High impact ABS Plastic | High impact ABS Plastic (w/ PinchPower enclosure) | IP65, NEMA 4X, CE, sealed, weather & shock proof |
| Dimensions (click #s to view dimensional drawings) | 4.375" x 2.470" x 1.120" | 2.000" x 1.125" x 0.875" | 3.701" x 2.316" x 1.378" |

* Hardware cannot withstand negative voltage. Please take care when connecting a power device.

** At temperatures above 100°C, it is possible for the board circuitry to lose programmed memory.

Solar-Powered Option (available with "Industrial" version only) Solar Panel: 5VDC / 30mA (53mm x 30mm) Charging Temperature Range: 0° to 45°C (32° to 113°F) Max. Temperature Range: -20° to 60°C (-4° to 140°F) Rechargeable Battery (Included): 600 mAh / >2000 Charge Cycles (80% of initial capacity)

Principle of Operation



Sensor outputs ambient temperatures in degrees Fahrenheit. It is programmed to sleep for a user-given time interval (heartbeat); then wakeup, send power to the NTC Thermistor, wait for it to stabilize, convert the analog data, mathematically compute the temperature and transmit the data to the gateway. To stay within the abilities of the processor, the temperature is computed off a data table provided by the manufacturer.

Get IoT Started

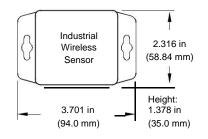
801-561-5555 info@monnit.com www.monnit.com

ALTA Vibration Sensor - Accelerometer (Industrial)



The ALTA Wireless Vibration Meter Sensor uses an accelerometer to mea-sure vibration speed and frequency and report on 3 axes.

- Reports data as speed (mm/s) and frequency (Hz) on all three axes, and how long the sensor was measuring during the interval.
- Adjustable measurement methods: RMS, peak data only, and absolute mean.



Technical Specifications

| Supply Voltage | | 2.0 - 3.8 VDC (3.0 - 3.8 VDC Using Power Supply) * | |
|-----------------------------|--|---|---|
| Current Consumption | | 0.2 μA (Sleep Mode) 0.7 μA (RTC Sleep) | 2.5 mA (MCU Active) 5.5 mA (Radio RX Mode) |
| | | 570 μA (MCU Idle) | 22.6 mA (Radio TX Mode) |
| Operating Temperature Range | (Board Circuitry and Battery) | -40° to +85°C (-40° to +185°F) ** | |
| Included Battery | Max Temperature Range | -40° to +85°C(-40° to +185°F) | |
| | Capacity | 1800 mAh | |
| Solar (Optional) | Solar Panel | 5VDC / 30mA (53mm x 30mm) | |
| | Charging Temperature Range | 0° to 45°C (32° to 113°F) | |
| | Max Temperature Range | -20° to 60°C (-4° to 140°F) | |
| | Included Rechargeable Battery | 600 mAh / >2000 Charge Cycles | (80% of initial capacity) |
| Vibration Sensor | Speed Measurement Range | 0 to 25.5 mm/s | |
| | Speed Measurement Resolution | 0.1 mm/s | |
| | Frequency Measurement Range | 0 to 256 Hz | |
| | Frequency Measurement Resolution | 1.5625 Hz rounded down to neare | est 1 Hz |
| | Vibration Intensity Threshold Range | 0 to 1.701 g | |
| | Vibration Intensity Threshold Resolution | 0.063 g | |
| Wireless Range | | 1,000+ ft. (through 12+ walls or | ceilings / non line-of-sight) |
| Security | | Encrypt-RF™ (256-bit key exchange and AES-128 CTR) | |
| Integrated Memory | | Up to 512 sensor messages | |
| Weight | | 4.7 Ounces | |
| Enclosure Rating | | NEMA 1, 2, 4, 4x, 12 and 13 rated, sealed and weather-proof | |
| UL Rating | | UL Listed to UL508-4x specifications (File E194432) | |
| Certifications | | 900 MHz product FCC ID: ZTL- G2SC1 IC: 9794A-G2SC1 | |

* Hardware cannot withstand negative voltage. Please take care when connecting a power device.

** At temperatures above 100°C, it is possible for the board circuitry to lose programmed memory.

Principle of Operation



The ALTA Vibration Sensor measures g-force on all axes and then determines speed and frequency. It can be set to only capture when a vibration occurs and sleep when no vibrations are present; or it can be set to measure at a given assessment interval regardless of whether a vibration has occurred. The sensor will also re-port the duty cycle, or how long the sensor was measuring vibrations throughout the heartbeat.

Options & Add-ons

Power Options

- AA Battery
 - ⇔ Line Power (optional, w/ AA backup)
- Industrial

Coin Cell Battery

- Solar (optional, w/
 - Lithium battery backup)

Durability Grades

- Industrial (Outdoors, weather & shock proof)
- Commercial
- (Indoors, AA and Coin Cell)

Operating Frequencies

◆◆ 900 MHz

ALTA 3G Cellular Gateway

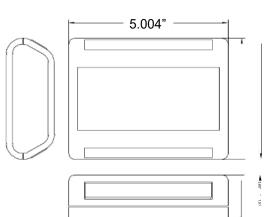


True plug & play, no hassles for Internet configuration setup

No PC required for operation

Low-cost cellular service packages

Local status LEDs with transmission and online status indicators



Technical Specifications Cellular **Carriers Support** AT&T (USA), Rogers (Canada) Cellular Technology UMTS Frequency Range: 850 / 1700 / 1900 MHz Antenna Connector: SMA Gain (dBi): 1.5 SIM Card Compatibility Mini-SIM (2FF) 25 mm x 15 mm x 0.76 mm Power Input Power 5.5 VDC @ 2.5 A **Optional Battery Backup** Battery Type: Rechargeable Lithium Polymer Battery Duration: Up to 24 hours Battery Cycle Life: 500 times **Mechanical** LEDs Cellular Status LED, Online Status LED, Sensor Network Status LED **Device Memory:** 50,000 sensor messages (Sensor messages will be stored in the event of Internet outage and transferred when connection is restored) Enclosure ABS Dimensions 5.004 x 3.8 x 1.51 in. Weight 7 ounces **Environmental Operating Temperature** -10 to +70 °C (14 to 158 °F) Storage Temperature -20 to +85 °C (-4 to 185 °F) **Wireless** Wireless Range 1,000+ ft. (through 12+ walls or ceilings / non-line-of-sight) Security Encrypt-RF™ (256-bit key exchange and AES-128 CTR) Certifications FC FCC: ZTL- G2SC1, FCC: RI7HE910 Industry Canada IC: 9794A-G2SC1 and IC: 5131A-HE910

Principle of Operation

The ALTA Cellular Gateways are based on the latest Dualband CDMA and 3G wireless protocols and come integrated with Monnit's wireless access point network (WAN) for use with all Monnit wireless sensors.

The ALTA Cellular Gateway is an advanced all wireless M2M gateway that enables fast time-to-market solutions for a wide range of M2M and partner applications as well.

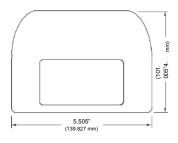
Options & Add-ons

| Carriers | Protocol |
|--------------------|---------------------|
| ◆◆ CDMA | v Cellular |
| ◊◊ Sprint | ◊◊ CDMA |
| ◊◊ US Cellular | ◊◊ 3G |
| ♦ ♦ 3G | Ethernet |
| ◊◊ AT&T (USA) | ♦♦ USB |
| ◊◊ Rogers (Canada) | Operating Frequency |
| | ♦♦ 900 MHz |
| | |

ALTA Ethernet Gateway



The ALTA Ethernet gateway allows your ALTA Wireless Sensors to communicate with the iMonnit[™] Online Wireless Sensor Monitoring and Notification System without requiring a PC. Simply plug this device into any open network port with internet connection and it will automatically connect with online servers. With the graphical iMonnit software, you can easily configure your network, view collected sensor data and set alarms through SMS or e-mail.





Technical Specifications Ethernet Standard, POE Ethernet Types Antenna Connector: SMA Gain: 5.0 dBi (900 MHz Product) 3.0 dBi (868 and 433 MHz Product) Hardware 10/100 Ethernet Controller **IEEE Standard Compliance** 802.3-2002 Full- and Half-Duplex Operation: **Cross-Over Correction** Automatic MDI/MDI-X Addressing Pre-programmed MAC Address Host Address t1.sensorsgateway.com **Default Port** 3000 **Protocols Supported** UDP, DHCP, TCP, SNMP, MODBUS **Cable Connector** Cat 5 **Device Memory** 16,000 sensor messages (Sensor messages will be stored in the event of Internet outage and transferred when connection is restored) Power **Power Supply** 5.5 V AC adapter or 5.5 V Power-Over-Ethernet adapter * **Mechanical** LEDs H/W status, iMonnit connection status, sensor data activity Enclosure ABS plastic Dimensions 4.0 in x 5.5 in x 1.375 in (139.85 mm x 101.75 mm x 34.95 mm) Weight 12.6 ounces **Environmental** -10 to +70 °C (14 to 158 °F) ** **Operating Temperature** Storage Temperature -20 to +85 °C (-4 to 185 °F) **Wireless** 1,000+ ft. (through 12+ walls or ceilings, non line-of-sight)*** Wireless Range Security Encrypt-RF[™] (256-bit key exchange and AES-128 CTR) Certifications 900 MHz product - FCC ID: ZTL- G2SC1 and Industry HC IC: 9794A-G2SC1.

* Hardware cannot withstand negative voltage. Please take care when connecting a power device

** At temperatures above 100°C, it is possible for the board circuitry to lose programmed memory.

*** Actual range may vary depending on environment.

Data Capturing Options - Data collected by the Ethernet Gateway from the sensors in the network can be accessed when these interfac-es are turned on. Multiple interfaces can be active at the same time. All interfaces require that the Ethernet gateway be set to a Static IP address. (By default, the unit uses DHCP). The following data capturing options are supported:

Durability Grades

Commercial Grade

If not specified as "Industrial Grade", all ALTA sensors are commercial grade and are designed for applications in ordinary environments (normal room temperature, humidity and atmospheric pressure). Do not use these sensors under the following conditions as these factors can deteriorate the product characteristics or cause failures.

- Corrosive gas / De-oxidizing gas (chlorine, hydrogen sulfide, ammonia, sulfuric acid, nitric oxides, etc.)
- Volatile or flammable gas
- Dusty conditions
- Under low or high pressure
- Wet or excessively humid locations
- Places with salt water, oils chemical liquids or organic solvents
- Where there are excessively strong vibrations

•• Other places where hazardous conditions exist Use these product within the specified temperature range. Higher temperature may cause deterioration of the characteristics or the material quality.

Industrial Grade

Type 1, 2, 4, 4X, 12 and 13 NEMA Rated Enclosure

ALTA Industrial sensors are enclosed in reliable, weatherproof NEMA rated enclosures. Our NEMA rated enclosures are constructed for both indoor or outdoor use and protect the sensor circuitry against the ingress of solid foreign objects like dust as well as the damaging effects of water (rain, sleet, snow, splashing water, and hose directed water).

- **••** Safe from falling dirt
- Protects against wind blown dust
- Protects against rain, sleet, snow, splashing water, and hose directed water
- Increased level of corrosion resistance
- Will remain undamaged by ice formation on the enclosure

For more information about our products or to place an order, please contact our sales department at info@monnit.com or 801-561-5555.

Visit us on the web at www.monnit.com.

Options & Add-ons

Sensor Power Sources

AA Battery

AA battery powered sensors are commercial grade and are ideal for indoor sensor networks. AA sensors are able to achieve up to a 10-year battery life.

Line Power (w/ AA Battery Backup)

AA battery powered sensors can be upgraded to support line-powered operations.

Coin Cell Battery

Coin cell battery powered sensors offer the smallest form factor of all power options. Coin cell sensors are able to achieve up to a 5-year battery life.

Industrial Lithium Battery

Industrial sensors are powered by a replaceable lithium battery. Industrial sensors are ideal for indoor sensor networks. Industrial sensors are able to achieve up to a 10-year battery life.

Solar

Industrial Grade Sensors can be upgraded to support solar powered operations.

RF Operating Frequency

In North America, ALTA wireless products operate using the license-free 900 MHz ISM band. Contact Monnit regarding products requiring 868 MHz, 433 MHz or 920 MHz operating frequencies.



Monnit Corporation 3400 South West Temple Salt Lake City, UT 84115 801-561-5555 www.monnit.com



Компания «ЭлектроПласт» предлагает заключение долгосрочных отношений при поставках импортных электронных компонентов на взаимовыгодных условиях!

Наши преимущества:

- Оперативные поставки широкого спектра электронных компонентов отечественного и импортного производства напрямую от производителей и с крупнейших мировых складов;
- Поставка более 17-ти миллионов наименований электронных компонентов;
- Поставка сложных, дефицитных, либо снятых с производства позиций;
- Оперативные сроки поставки под заказ (от 5 рабочих дней);
- Экспресс доставка в любую точку России;
- Техническая поддержка проекта, помощь в подборе аналогов, поставка прототипов;
- Система менеджмента качества сертифицирована по Международному стандарту ISO 9001;
- Лицензия ФСБ на осуществление работ с использованием сведений, составляющих государственную тайну;
- Поставка специализированных компонентов (Xilinx, Altera, Analog Devices, Intersil, Interpoint, Microsemi, Aeroflex, Peregrine, Syfer, Eurofarad, Texas Instrument, Miteq, Cobham, E2V, MA-COM, Hittite, Mini-Circuits, General Dynamics и др.);

Помимо этого, одним из направлений компании «ЭлектроПласт» является направление «Источники питания». Мы предлагаем Вам помощь Конструкторского отдела:

- Подбор оптимального решения, техническое обоснование при выборе компонента;
- Подбор аналогов;
- Консультации по применению компонента;
- Поставка образцов и прототипов;
- Техническая поддержка проекта;
- Защита от снятия компонента с производства.



Как с нами связаться

Телефон: 8 (812) 309 58 32 (многоканальный) **Факс:** 8 (812) 320-02-42 **Электронная почта:** <u>org@eplast1.ru</u> **Адрес:** 198099, г. Санкт-Петербург, ул. Калинина, дом 2, корпус 4, литера А.